

# ELA Virtual Learning Grade 8/Media





### Lesson: 5/07/20

#### **Objective/Learning Target:**

I can compare and contrast information given in two different mediums.

## WARM UP

Number one to three on your notebook paper. For each picture, write a sentence explaining what you think is happening in the picture.



3

## **LEARN**

Medium: a means of communication that reaches the general public

Examples:

- Videos/images (like in your Warm Up)
- Texts-articles/short stories/books
- Songs/Poetry









#### **PRACTICE WITH INDEPENDENT WORK**

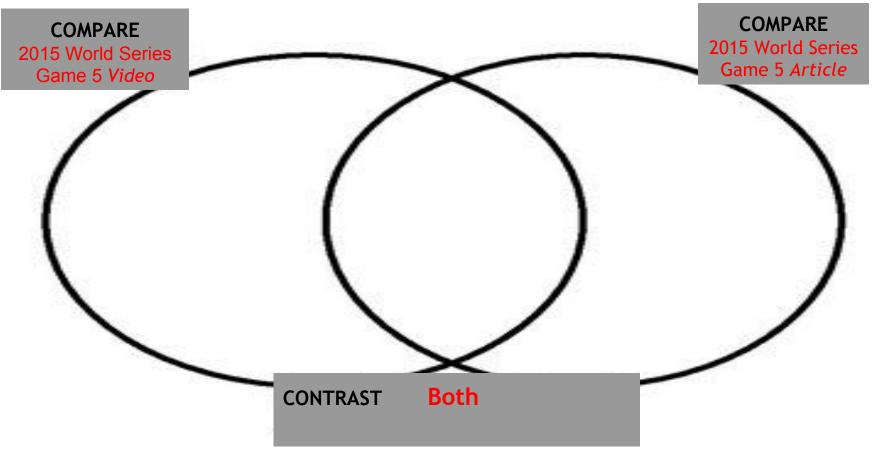
Here we go!

1. Get out a clean sheet of notebook paper.



- 2. Turn it sideways (with the holes either at the top or the bottom)
- 3. Draw a Venn Diagram
- 4. Use the next slide to help you draw it and label it.

#### **PRACTICE WITH INDEPENDENT WORK**



### **PRACTICE WITH INDEPENDENT WORK**

Now that your paper is ready, you are going to watch a video and take notes on the left side of your Venn Diagram, and then read an article and take notes on the right side of your Diagram..



Click here to see the video




Article Link:

2015 World Series Game 5 results: Royals capture first title in 30 years

#### Suggested Notes: PRACTICE WITH INDEPENDENT WORK

COMPARE 2015 World Series Game 5 Video



\*Game 5 \*starts in 9th inning and moves to the end \*can hear the roar of the crowd \*Can hear the announcers \*can see the action \*sense of tension and excitement building

\*same game \*explained in some kind of chronological order COMPARE 2015 World Series Game 5 Article

\*Game 5 \*only one image \*started at end of game and worked backwards \*backstory Royals' record \*More details: -name of stadium -player stats -specific plays -reviewed games 1-4

CONTRAST Both

# Independent Practice Continued...

You've looked at the same information but from different mediums.

- Using complete sentences, write a paragraph under your notes about which medium you liked the most.
- Explain why. Give details, descriptions, examples.
- On a scale of 1-10 how would you rate the article and the video?
- Why?


\*This paragraph should be anywhere from 6-10 sentences long.

p.s. to sound more scholarly, use transition words and phrases (therefore, however, moreover, in addition, finally, in conclusion).

#### Suggested Answers: PRACTICE WITH INDEPENDENT WORK

On a scale of 1-10 I would rank the article as a 7 and the video as a 9. I give the article a 7 because I didn't like how it told the story out of sequence. Furthermore, I like having things laid out in chronological order so I can really paint a picture of the whole situation in my mind. I gave the video a 9 mainly because the announcers and the roar of the crowd got louder and more excited each time the Royals did something to help their team. Moreover, this helped build a sense of tension and suspense which only made the excitement of finally winning fantastic. However, I did like how article gave more details about the team's history and the stats for individual players. Overall, even though I appreciated the extra details given in the article, I realize that I am a very visual learner, meaning I understand things better if I can "see" what's going on.





# **Additional Resources**



#### Don't cheat!

- 1. Grab a tie from a closet
- 2. Try to follow the picture directions FIRST.
- 3. Give it a few tries!
- 4. Frustrated?
- Watch the video and try again.
  Now...which medium did you learn from better? Why?

